



Domestic Transfer Corporate User Guide

Domestic transfers these are transfers to other banks within Tanzania, the amount for domestic transfers has to be below 20,000,000 (20M).

Below are the indicated time line for Domestic fund transfer as per BOT clearing house regulations (Settlement after every two hours?)

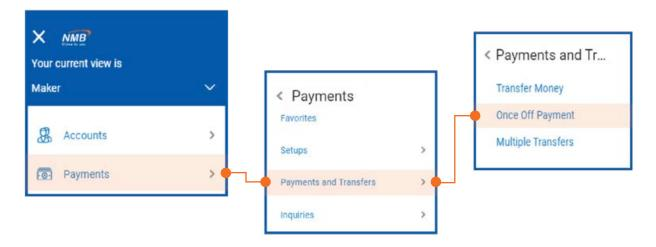
First Session: 8:30am

Second Session: 10:00am

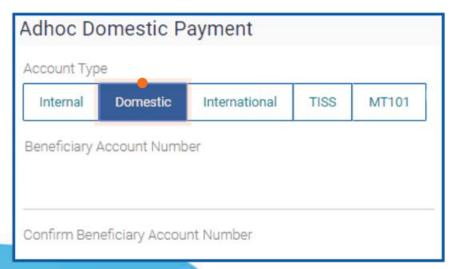
Third session (afternoon session): 01:15pm

Fourth session (Last one): 04:15pm

## For Domestic transfers go to Payment then Payment and transfers then once off **Payments**

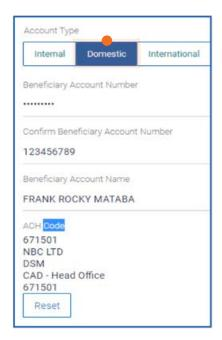


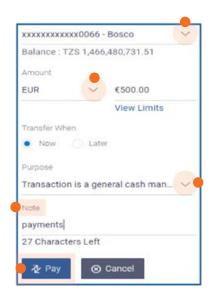
Click domestic then fill the required field to transact



Select the account to be debited (for customers with more than one account)

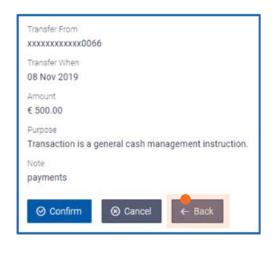
- Domestic transfer customer can transact to different currency as indicated on the drop down men
- Customer can select to transfer the amount now or later
- Select Pay to finalize domestic transaction



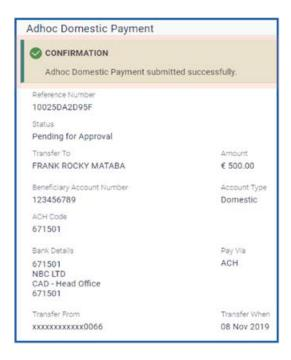


Customer will receive below note to review and confirm the transaction



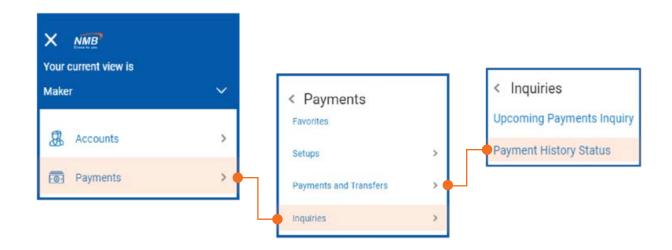


When the transaction is successfully transferred customer will receive below confirmation note



How to get a payment advice after doing Domestic transaction?

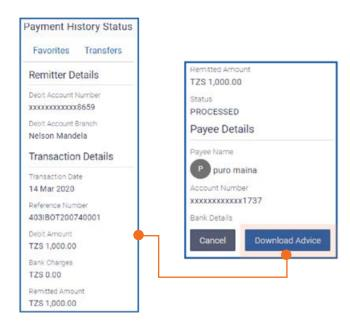
Go to main menu then select payment history



After clicking search all transaction done under once off payments i.e., Domestic, TISS, International will be displayed as indicated below, click the reference number to open the transaction



Below customer transaction detail will be created for a customer to down load Advice receipt



The downloaded advice will drop below the transaction screen as indicated below

Here is the sample of transaction Advice which can be used by the customer as payment evidence

